# Selection Of Creative Industry Sector ICT Suitable Developed In Pesantren Using Fuzzy - AHP

Submission date: 25-Dec-2021 01:11PM (UTC+0700) Submission ID: 1735576258 File name: A01.\_JATIT\_Vol\_82\_No\_1.pdf (2.81M) Word count: 2431 Character count: 12495

www.jatit.org

10<sup>th</sup> December 2015. Vol.82. No.1

© 2005 - 2015 JATIT & LLS. All rights reserved



## SELECTION OF CREATIVE INDUSTRY SECTOR ICT SUITABLE DEVELOPED IN PESANTREN USING FUZZY - AHP

#### <sup>1</sup>HOZAIRI, <sup>2</sup>AHMAD

<sup>1</sup>Islamic University Of Madura, Faculty Of Engineering, Informatics Engineering Study Program <sup>2</sup>Islamic University Of Madura, Faculty Of Religion, Syari'ah Study Program E-mail:dr.hozairi@gmail.com, asirahmad58@yahoo.co.id

#### ABSTRACT

Selection of the type of creative industries field of Information and Communication Technology (ICT) suitable to be developed in Pesantren is a complex problem, this is caused by some kind of creative industries fields ICT one of which must be chosen, whereas every kind of creative industries contain several criteria that must be assessed in conformity with the priority location will be developed. because with a situation that is complex and uncertain, so that decision makers difficulty in determining the decision, usually makers typically use intuition and subjectivity alone. approach *Fuzzy -Analytic Hierarchy Process* (Fuzzy-AHP) is one method that can answer this question. Because this method can lead decision makers to assess each criterion and alternative determined. Fuzzy numbers are used to present the assessment, with this approach, the decisions that are selected will be more accurate and reliable. This study has four (4) criteria, Twelve (12) sub-criteria and four (4) decision alternatives. The criteria used in this study were (E) = Economy, (T) = Technology, (S) = Human Resources (HR) and (Markets. Alternative decisions to be selected is (A) = Advertising, (F) = Fashion, (M) = Music and Photography. Results of the simulation method of the F-AHP weighting the results obtained alternative creative industries on each criteria and sub-criteria as follows: [1] Advertising = 0.299, [2] Fashion = 0.284, [3] Photography = 0.252 and [4] Musik = 0.207 so that the creative industries field ICT suitable to be developed in Pesantren is a kind of advertising.

Keywords: Creative Industry, Pesantren, F-AHP

#### 1. INTRODUCTION

ISSN: 1992-8645

The presence of the longest bridge in addition to speeding up the transport of Surabaya to Madura is also expected to provide some positive impact on economic activity increased PDRB each district and well-being of the community in Madura.

Pesantren in Madura until now still has a considerable influence on the living conditions of society, it is no wonder if until now the existence of Pesantren remains believed to create the Muslim intellectual character. But what happens is pesantren alumni in Madura still be one source of poverty because they lack the skills acquired while studying in pesantren.

Based on Figure 1 on the survey results 70% of graduate students of pesantren 70% unemployed, 13% of students worked odd jobs, 12% continue their studies to a higher level, 5% undetectable (Hozairi, 2013).

This shows that the greatest challenge for the Government is how to accelerate towards improving the competitiveness of pesantren and students to enter the working world, so that the Madura community will host in its own territory.

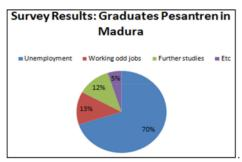


Figure 1. Results Of The Survey Of Graduates Pesantren In Madura

On the other hand the pesantren still do not glance at the market opportunities of work for the students, although the potential of creative industries in Madura very large but have not optimized properly to drive economic growth adjusted to the potential of pesantren as one of the containers that are able to develop human resources who are active, creative and innovative.

Based on Figure 2 on the creative industry sector of the ICT field, permasalahanya how to choose the type of creative ICT industry are suitable for

10th December 2015. Vol.82. No.1

© 2005 - 2015 JATIT & LLS. All rights reserved



ISSN: 1992-8645

www.jatit.org

E-ISSN: 1817-3195

pesantren and the students, for that is what needs to be analyzed qualitatively and quantitatively about the choice of the creative industry.



Figure 2. The Field Of Creative Industries Creative Industries Sector ICT (Source: Ministry Of Industry And Trade: 2011)

Problems arise in inaccuracies assessment team in providing an assessment of the type of industry that is suitable for the pesantren. So that the assessment given still uncertain (fuzzy nature = unclear). The existence of inaccuracy in delivering value to the type of creative industries in ICT have an impact on decisions given less precise.

To solve these problems, the methods to be used to select the type of creative industry is Fuzzy Analytical Hierarchy Process (F-AHP). Model F-AHP used is a model Chang (1996) because, according to Lee (2009) this model is closer to conventional AHP model and the model is relatively easier than other approaches.

The purpose of this study is to choose the type of creative industries in ICT are suitable to be developed at the Pesantren and the students are also able to develop, the results of the selection will be community service program that is packaged in the form of science and technology for the Community to improve the competitiveness of pesantren in the field of creative industries.

#### 2. RESEARCH METHODS

Several studies have been carried out using the F-AHP method to solve several problems such as: application of F-AHP to select employees with non-additive weighting models Yudishthira (Raharjo & Sutapa, 2002). F-AHP is also used for an alternative electoral process services provider company in the pre-negotiation phase (Mikhailov and Tsvetinov, 2004).

While the F-AHP research using models Chang (1996), among others: Selection of services catering company uses F-AHP (Kahraman, et al, 2004). F-

AHP evaluation model used to determine the value of the intellectual (Lee, 2009). F-AHP is used as a decision support system to select the best employees (Jasril, et al, 2011) and the F-AHP is also used to select the winning bidder vessel (Heru and Hozairi, 2012).

#### 2.1. Membership degrees and Scale Fuzzy Logic

F-AHP is a combination of AHP with fuzzy approach (Raharjo et al, 2002). F-AHP cover the weaknesses found in AHP, namely the problem of the subjective nature of the criteria that have more. The uncertainty is represented by a sequence of numbers scale.

Determination of membership degree F-AHP developed by Chang (1996) using the triangle membership function (Tringular Fuzzv Number/TFN). Triangular membership function is a combination of the two lines (linear). Graph triangular membership function curves depicted in the form of triangular as shown in Figure 3.

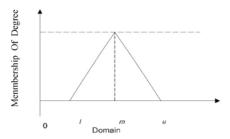


Figure 3. The triangular membership function (Chang, 1996)

(Chang, 1996) defines the intensity values AHP into triangular fuzzy scale that divides each fuzzy set with two (2), except for the intensity of the interest of one (1). Triangular fuzzy scale used Chang can be seen in Table 1.

Table 1. Skala Triangular Fuzzy Numbers (TFN)

	8		
The intensity of interest AHP	Linguistics Association	Tringular Fuzzy Number	Reciprocal
1	equally important	(1, 1, 1)	(1, 1, 1)
2	mid (equally important)	(1/2, 1, 3/2)	(2/3, 1, 2)
3	quite important	(1, 3/2, 2)	(1/2, 2/3, 1)
4	mid (quite important)	(3/2, 2, 5/2)	(2/5, 1/2, 2/3)
5	strong critical	(2, 5/2, 3)	(1/3, 2/5, 1/2)
6	mid (strong critical)	(1/2, 3, 7/2)	(2/7, 1/3, 2/5)
7	stronger important	(3, 7/2, 4)	(1/4, 2/7, 1/3)
8	mid (stronger important)	(7/2, 4, 9/2)	(2/9, 1/4, 2/7)
9	absolutely more important	(4, 9/2, 9/2)	(2/9, 2/9, 1/4)

#### 2.2. Step by Step F-AHP

Step by step of completion of the F-AHP according to Chang (1996) as follows:

10th December 2015. Vol.82. No.1





 $W = d'(A) \cdot d'(A)$ 

- a. Creating a hierarchical structure problem to be resolved and determine the matrix of pairwise comparisons between the scale TFN criteria (Table 1).
- b. Determining the value of fuzzy synthesis (Si) priority by using the formula:

$$S_{i} = \sum_{j=1}^{m} M_{j}^{i} \times \frac{1}{\sum_{l=1}^{n} \sum_{i=1}^{m} \sum_{l=1}^{m} M_{l}^{j}} \dots \dots \dots \dots (1)$$

Where:

ISSN: 1992-8645

$$\sum_{j=1}^{m} M_{j}^{i} = \sum_{j=1}^{m} lj, \sum_{j=1}^{m} mj, \sum_{j=1}^{m} uj, \dots \dots \dots \dots (2)$$

Whereas:

$$\frac{1}{\sum_{j=1}^{n} \prod \sum_{j=1}^{m} M_{i}^{j}} = \frac{1}{\sum_{i=1}^{n} u_{i}, \sum_{i=1}^{n} m_{i}, \sum_{i=1}^{n} l_{i}} \dots \dots \dots (3)$$

c. Determining Vector Value (V) and the ordinate value defuzzification (d').

If the results obtained in each matrix fuzzy,  $M_2$  $\geq M_1 (M_2 = (l_2, m_2, u_2) dan M_1 = (l_1, m_1, u_1)$  then the value of the vector can be formulated as follows:

$$V(M_2 \ge M_l) = \sup \left[\min(\mu M_1(x), \min(\mu M_2(y)))\right]$$

Or the same as the graph in Figure 3 below:

$$V(M_2 \ge M_1) = \begin{cases} 1, & \text{if } m_2 \ge m_1, \\ 0, & \text{if } l_2 \ge \mu_2, \\ \frac{l_1 - \mu_2}{(m_2 - \mu_2) - (m_1 - l_1)} & laimya \end{cases}$$

If the result is greater than the value of fuzzy k,  $M_i$  (i = 1,2, ... k) then the value of the vector can be defined as follows:

 $V(M \ge M_1, M_2, ..., M_K) = V(M \ge M_1)$  dan  $V(M \ge M_l)$ 

It is assumed that:

For  $k = 1, 2, ..., k \neq$ , Then the weight vector values obtained as follows:

$$W = d'(A_i), d'(A_2), \dots, d'(A_n)^T \dots \dots (6)$$
  
Where  $A_i = 1, 2, \dots, n$  element of the decision.

1'LANT

d. Normalization fuzzy value of the weight vector (W)

After normalization of equation (6) then the value of the weight vector is normalized as the following formula:

 $W = d(A_i), d(A_2), \dots, d(A_n)^T$  .....(7)

Where W is the number of non fuzzy

#### 3. RESULT AND DISCUSSION 3.1. Criteria and Sub-Criteria

After interviews with experts in the field of creative industries and the boarding of the obtained the data criteria and sub criteria used to select the type of creative industry the most suitable ICT development in schools, especially in the area of Madura as shown in Table 2. Based on Table 2 shows that there are four (4) criteria and three (3) sub-criteria for each criterion.

No	Criteria Code	Criteria Name	Sub-Criteria Code	Sub-Criteria Name
_			E1	Asset
1	E	Economics	E2	Absorb labor
			E3	Daya Beli Masyarakat
			T1	Easily found in the market
2	т	Technology	T2	Low Cost
		T3		Easy to operate
			S1	Experience
3	s	Human Resource	S2	Motivation
			S3	Interest and talent
_			K1	Regional specialties
4	P	Market	K2	Affordable cost
			K3	Unique

Once the data is obtained criteria and sub-criteria, further troubleshooting using FAHP method.

### 3.2. Fuzzy AHP

## 3.2.1. Structure Hierarchy

nerarchical structure of problems of choice of creative industries in ICT are suitable to be developed in Pesantren can be seen in Figure 4. While the matrix of pairwise comparison table between criteria with TFN scale can be seen in Table 2.

#### Journal of Theoretical and Applied Information Technology 10<sup>th</sup> December 2015. Vol.82. No.1 © 2005 - 2015 JATIT & LLS. All rights reserved.

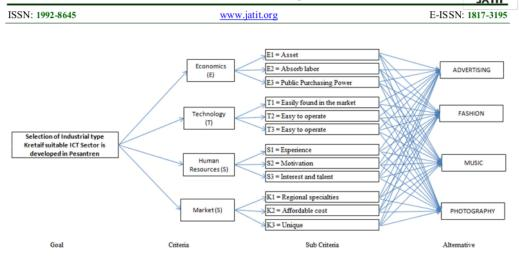


Figure 4. The Structure Of The Hierarchy Of The Selection Of Creative Industries In The ICT Field Pesantren

#### 3.2.2. Determination of Value Synthesis (SI)

Calculating the value of fuzzy synthesis leads to the overall assessment of the value of each criterion, sub-criteria and the desired alternative. Based on Table 3, the process to obtain the value of the number of rows and columns using equation (2) and (3), results can be seen in Table 4.

Table 3. Matrix of pairs	se comparison	F-AHP ci	riteria
--------------------------	---------------	----------	---------

Criteria	Economics (E)		Technology (T)		Human Resource (S)		Market (P)					
	L1	M1	U1	L2	M2	U2	L3	M3	U3	L4	M4	U4
Economics (E)							1.000		1.000			
Technology (T)	2.000	0.667	1.000	1.000	1.000	1.000	0.500	0.667	1.000	0.250	0.500	0.667
Human Resource (S)							1.000		1.000	0.667	1.000	2.000
Market (P)	0.500	1.000	1.500	1.500	2.000	1.500	0.500	1.000	1.500	1.000	1.000	1.000

Tabel 4. Calculation of the number of rows of each

Colorada	Nu	mber of	rows	Number of columns		
Criteria	L	м	U	L	М	U
Economics (E)	3.667	4.500	6.000	15.083	17.833	22.667
Technology (T)	3.750	2.833	3.667			
Human Resource (S)	4.167	5.500	7.500		Invers	
Market (P)	3.500	5.000	5.500	L	Μ	U
				0.044	0.056	0.066

Once the value of the number of rows and columns is obtained, then using equation (1) obtained by synthesis fuzzy value of each criterion (SK<sub>i</sub>) where i = 1, 2 ... 4, as follows:

- $\mathbf{SK}_{\mathbf{E}} = ((3,667,4.5,6) * \text{Invers} (0.044,0.056,0.066)) \\= (0.162, 0.252, 0.398)$
- $\mathbf{SK_T} = ((3,750, 2.833, 3.667) * \text{Invers} (0.044, 0.056, 0.066)) \\= (0.165, 0.159, 0.243)$
- $$\begin{split} \boldsymbol{SK_{S}} &= ((4, 167, 5.5, 7.5) * \text{Invers} \; (0.044, 0.056, 0.066)) \\ &= (0.184, \; 0.308, \; 0.497) \end{split}$$
- $\mathbf{SK}_{\mathbf{P}} = ((3,50, 5.00, 5.50) * \text{Invers} (0.044, 0.056, 0.066))$ = (0.154, 0.280, 0.369)

Fuzzy synthesis value calculation can be summarized in Table 5.

Table 5. Conclusion fuzzy synthesis	value calculation (Si)
criteria	

Crit	criu.		
. ,		Si	
Criteria	L	M	U
Economics (E)	0.162	0.252	0.398
Technology (T)	0.165	0.159	0.243
Human Resource (S)	0.184	0.308	0.497
Market (P)	0.154	0.280	0.365

# 3.2.3. Determination Vector Value (V) and Value Ordinate defuzzification

This process uses fuzzy approach is the function of the implications of minimum (min) fuzzy. After comparison of fuzzy synthesis, ordinate value will be defuzzification (d') value and a' minimum. Based on Table 5 and equation (3) and (4), the obtained value of the vector and defuzzification ordinate value of each criteria:

 a. Criteria 1 is Economics (K1<sub>E</sub>), vector values are:

 $(V_SK1_E) \ge (V_SK2_T, V_SK3_S, V_SK4_P)$ Because the value of  $m_1 \ge m_2$  and  $u_2 \ge l_1$  then used by equation (4) value  $V_SK1_E \ge V_SK3_S$  use the formula:

$$= \frac{0.184 - 0.348}{(0.252 - 0.398) - (0.308 - 0.184)}$$
$$= 0.792$$

While the value  $V_S K I_E \ge V_S K 2_T$  1 and  $V_S K I_E \ge V_S K 4_P$  value is 0.897. thus obtained value (*d'*) by equation (5) is:

 $d'(V_SKI) = \min(1, 0.792, 0.897)$  $d'(V_SKI) = 0.792$ 

=

10th December 2015. Vol.82. No.1

© 2005 - 2015 JATIT & LLS. All rights reserved

www.jatit.org



So in the same way as criterion 1 (economic) then to the value vector to the criteria 2,3 and 4 used the same way.

b. Criteria 2 are Technology (K2<sub>T</sub>).

ISSN: 1992-8645

 $\begin{array}{l} (V_{S}K2_{T}) \geq (V_{S}K1_{E}, V_{S}K3_{S}, V_{S}K4_{P}) \\ V_{S}K2_{T} \geq V_{S}K1_{E} = 0.465 \\ V_{S}K2_{T} \geq V_{S}K3_{S} = 0.284 \\ V_{S}K2_{T} \geq V_{S}K4_{P} = 0.422 \end{array}$ 

Thus obtained ordinate value d'.  $d'(V_SK2_T) = \min(0.465, 0.284, 0.422)$  $d'(V_SK2_T) = 0.284$ 

- c. Criteria 3 is Human Resource (K3<sub>S</sub>).
  - $(V_SK3_S) \ge (V_SK1_E, V_SK2_T, V_SK4_P) \\ V_SK3_S \ge V_SK1_E = 1 \\ V_SK3_S \ge V_SK2_T = 1 \\ V_SK3_S \ge V_SK4_P = 1 \\ Thus obtained ordinate value d'. \\ d'(V_SK3_S) = min (1, 1, 1) \\ d'(V_SK3_S) = 1$
- d. Criteria 4 is market (K4<sub>P</sub>).

 $d'(V_SK3_S) = \min(1, 1, 0.866)$  $d'(V_SK3_S) = 0.866$ 

Based ordinate values K1, K2, K3 and K4, then the value of the weight vector can be determined according to equation (6) as follows:

 $W' = (0.792, 0.284, 1, 0.866)^{\mathrm{T}}$ 

#### 3.2.4. Weight vector normalization value (W)

Normalization is obtained from the weight vector value divided by the total sum of the weights vector itself as in equation (6).

#### $W_{lokal} = (0.792, 0.284, 1, 0.866)$

Weight calculations to obtain weighting factors and sub-criteria alternatives locally enforced the same way with the criteria.

Criteria	Min of	Normalisasi
	degree	
Ekonomic (E)	0.792	0.408
Teknology (T)	0.284	0.146
Human Resource (S)	1	0.515
Market (P)	0.866	0.446
	1.942	

#### 3.2.5. Ranking of Alternatives and Decision Results

The process of ranking of alternatives is done by using the following formula:

Weight = Weight K	* Weight SK *	Weight AL * Value	
meigni – meigni K	Weight Sh	meigni AL value	

The process of ranking is done by simulating the process of giving value for each alternative by 30 studens of different people, using the intensity of interest based on sub-criteria in Table 7.

Once obtained, the weight of the weights are added to produce a global weighting of each alternative, after the global weighting and ranking obtained in search of an average weight of fuzzy AHP of each alternative and normalized value to determine the rank of each alternative, perangkingan process shown in Figure 5.

Range Value	Description
50-64	Less Important
65-80	Important enough
81-90	Important
91-100	Very important

Of the process of calculating the F-AHP criteria and sub-criteria weights obtained locally  $(W_{lokal})$  which will be multiplied by weighting the results of the calculation of the alternative  $(W_{prioritas})$ . Table 8 is the result of global weight alternative conclusion.

Criteria and Sub-Criteria	Weight Criteria	Alternative					
criteria and sub-criteria	Sub-Criteria	А	F	м	Р		
Economics (E)	0.201	Weight Al	Weight A2	Weight A3	Weight A-		
Asset (E1)	0.222	0.563	0.461	0.293	0.245		
Absorb labor (E2)	0.284	0.562	0.563	0.415	0.392		
Public Purchasing Power (E3)	0.210	0.546	0.563	0.467	0.404		
	Total	0.08027	0.07655	0.05653	0.11635		
Technology (T)	0.072	Weight Al	Weight A2	Weight A3	Weight A		
Easily found in the market (T1)	0.222	0.563	0.461	0.293	0.245		
Easy to operate (T2)	0.284	0.562	0.563	0.415	0.392		
Low Cost (T3)	0.210	0.546	0.563	0.467	0.404		
	Total	0.02876	0.02742	0.02025	0.01805		
Human Resource (S)	0.254	Weight A1	Weight A2	Weight A3	Weight A		
Experience (S1)	0.222	0.563	0.461	0.293	0.245		
Motivation (S2)	0.284	0.562	0.563	0.415	0.392		
Interest and talent (S3)	0.210	0.562	0.563	0.415	0.392		
	Total	0.10219	0.09661	0.06861	0.06293		
Market (P)	0.220	Weight Al	Weight A2	Weight A3	Weight A		
Regional specialties (P1)	0.222	0.563	0.461	0.293	0.245		
Affordable cost (P2)	0.284	0.562	0.563	0.415	0.392		
Unique (P3)	0.210	0.546	0.563	0.467	0.404		
	Total	0.08771	0.08364	0.06177	0.05505		
		A	F	M	P		
total we	ight alternative	0.29894	0.28423	0.20717	0.25238		
	Ranking	1	2	4	3		

A = Advertising

F = Fashion

M = Music

P = Photography

10<sup>th</sup> December 2015. Vol.82. No.1

© 2005 - 2015 JATIT & LLS. All rights reserved.

#### ISSN: 1992-8645

#### www.jatit.org

Based on Table 8 above, can be concluded that the alternative (A = Advertising) has the most optimum weight value compared to other alternatives. Therefore, it can be concluded that (A = Advertising) was elected as the creative industry in ICT is most suitable to be developed in schools especially in Madura. But the result of this decision only as a recommendation only to assist researchers in taking the decision to design a community service program activities, especially for the students who live in boarding school.

Perangkingan weight results in Table 8 above can be described in detail, as shown in Chart 1.




Figure 5. Graph the results perangkingan alternative creative industries ICT

#### 4. CONCLUSION

Based on trial results and analysis of the results of ranking the criteria and sub-criteria, it can be concluded as follows:

- F-AHP method has helped solve the problems of creative industries selecting a suitable field of ICT for development in Madurate Pesantren.
- The criteria used to select the creative industries in ICT are suitable to be developed in Pesantren as follows: Economics, Technology, Human Resources and Markets.
- Alternative choice of creative industries in ICT that will be developed at the boarding school there are four types of creative industries, namely: Advertising, Fasion, Music and Photography.
- Retilts of the weighting of alternative types of creative industries on each criteria and subcriteria derived sequence of ranking as follows: Rank 1 (one) is the Advertising = 0.299, Rank 2 (two) is Fasion = 0.284, Rank 3 (three) is Photography = 0.252 and Ranking 4 (four) is Music = 0207.
- The ranking results only a recommendation that a decision could be used to develop creative industries in the ICT field Pesantren Madura.

#### REFERENCES

 Chang, D.Y., (1996). Application of the extent Analysis Methode on Fuzzy AHP. European Journal of Operation Research 95, 649-655.

E-ISSN: 1817-3195

- [2]. Hakim.A, M. (2009). Social & Economic Mapping And Side Surabaya Madura side to Support Spatial longest. Master Plan, 1-19.
- [3]. Hozairi, K. B. (2014). Implementation of Nondominated Sorting Genetic Algorithm -II (NSGA-II) for Multiobjective Optimization Problems On Distribution of Indonesian Navy Warship. *Journal of Theoritical and Applied Information Technology* (JATIT) .Vol.3, Issue 4, 101-110.
- [4]. Hozairi, H. L. (2013). Decision Support Systems (DSS) Supervisory Ship Tender Winners Method Using Fuzzy AHP (F-AHP). Seminar on Theory and Application of Marine Technology (pp. 1-8). Surabaya: Faculty of Marine ITS.
- [5]. Jasril, Elin Haerani, Iis Afrianti, (2011) Decision Support Systems (DSS) Best Employee Selection Method Using Fuzzy AHP (F - AHP). National Seminar on Information Technology Applications 2011 (SNTI), 17-18 Juny 2011, Yogyakarta.
- [6]. Kahraman, Cengiz, Ufuk Cebeci, dan Da Ruan., (2004). Multi Attribute Comporison of Catering Service Companies using Fuzzy AHP: The Case of Turkey, International Journal of Production Economic 87, 171-184.
- [7]. Lee, Amy H.I, Wen-Chin Chen, dan Ching-Jan Chang, (2008). A Fuzzy AHP and BSC Approach for evaluating Performance of IT Department in Manufacturing Industry in Taiwan, Expert System with Application 34, 96-107.
- [8]. Perindustrian, K. (2009). Priority Industrial Cluster Development IndustriPenunjang Creative Industries and Creative Industry Specific 2010-2014. Jakarta: Ministry of Industry.
- [9]. PUSPARINI, H. (2011). Creative Industries Development Strategy in West Kalimantan (Case Study Craft Creative Industry Subsector: Industrial Embroidery / Embroidery and Weaving). Padang: Universitas Andalas.
- [10]. Saaty, T.L, 1988, The Analytical Hierarchy Process, Universitas of Pittburgh, USA

# Selection Of Creative Industry Sector ICT Suitable Developed In Pesantren Using Fuzzy - AHP

**ORIGINALITY REPORT** 

12% SIMILARITY INDEX	12% INTERNET SOURCES	<b>0%</b> PUBLICATIONS	<b>0%</b> STUDENT PAPERS
PRIMARY SOURCES			
1 jatit.org			12%

Exclude quotes	Off	Exclude matches	< 10%
Exclude bibliography	Off		